
WB: 14.10.24 Value: Independence Behaviour Expectation: Do be honest

Question of the Week: What parts of the body are important for exploring our sense of smell?

We will be reading the story:

Only One You by Linda Kratz



https://www.youtube.com/watch?v=QP3zX4pT8Mc&t=3s

Grandma's Fantastic Words

pleased **proud** delighted



sorry ashamed

Please use these words in a variety of different contexts for example, "
I felt pleased when I finished my picture. I was proud when I scored a goal in the football game and my team cheered for me.

I was delighted when I found out we were going to the park at the weekend.
I felt sorry when I accidentally stepped on my friend's foot and hurt him.

I was ashamed when I shouted at my brother.

Curious Conversations:

What is your favourite smell? I agree/ I disagree/ because

Squiggle While You Wiggle:

We are revisiting Squiggle Dance 5 Things Can Only Get Better.

We will learn the big movement



We will learn how to draw shapes / \ X and \sum_ so that we can draw cats and houses.





Phonics

We will continue to hear syllables in words. We will be learning the spellings for the sounds:

hbfl

We will be learning to read the tricky words has and his and the high frequency word had, him, back, but, big if Please see Parents Phonics Newsletter for further details

Our value this week is -

Independence



To be able to achieve or do something without the help and support of others

The children will demonstrate in a variety of ways different levels of independence throughout their learning this week including:

Our behaviour expectation this week is: Do be honest.

Tales Toolkit

We will be using all of the Tales Toolkit symbols to tell a story. Here is an example of the structure we will use:

Once upon a time there was a lonely bear who lived in a deep dark forest. One day the lonely bear decided to go for a stroll along the

But

So

Snip snap snover the story is over.

To answer the questions of the week What parts of the body are important for exploring our sense of smell?



In Maths we will continue to subitise.



I can see 2.


I can see a 1 and a 1.



I can see 3.

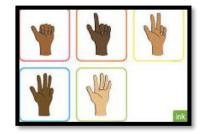
I can see a 1 and a 1 and a 1.

I can see a 2 and a 1.



I can see 4. I can see a 3 and a

I can see a 2 and a 2.



We are learning to show finger numbers. We will be playing dice games and card games.



We will recap on all of the joining techniques that we have learnt so far - using glue sticks, cello tape, masking tape, treasury tags and a hole punch and a stapler. We will learn how to join using a hole punch and split pins. We will learn that if we attach things using split pins, they can move.



Please share Library Book Club



We will learn that paint can be used to print with sponges, cotton buds, fork, combs, dabbers and found objects







